Stony Brook University

LOVE DATA WEEK





Ahmad R. Pratama, Ph.D.
Data Literacies Lead

Stony Brook University Libraries February 10, 2025








Outline

- 1. What is Open Data & Why It Matters
- 2. Quick Poll: Who's in the Room?
- 3. Key Tools & Resources
- 4. Tips for Evaluating Data
- 5. Q&A and Next Steps



What is

Open Data?

Data that can be freely used, re-used, and redistributed by anyone.

Features:

- 1. Usually accessible online
- 2. Has an open license
- 3. May or may not require attribution





Why Use

Open Data?

Academic & Research Benefits

- Increases reproducibility
- Speeds up discovery

Professional & Industry Benefits

- Supports data-driven decision-making
- Reduces barriers to entry for new projects

Community & Public Good

- Encourages civic engagement
- Fosters trust and accountability

Reliable Data Sources



Source Credibility

Data from established organizations or institutions (e.g., government agencies, universities).



Data Accuracy

Verified through peer review or by cross-referencing with other sources.



Consistency

Reliable sources update their data regularly and provide historical records.




Transparency

Clearly show how the data was collected and what methodology was used.







Who's Here?

- 1. What is your main role?
- 2. Which type(s) of data are you most interested in?





Key Tools and

Resources

- Google Dataset Search
 A broad, user-friendly <u>starting point</u>.
- 2. Government Repositories
 e.g., <u>Data.gov</u> (U.S.), <u>EU Data Portal</u> (EU).
- Institutional Repositories
 University/College repositories or <u>library services</u>.
- **4.** Third-Party Repositories e.g., <u>Kaggle</u>, <u>Figshare</u>, <u>Zenodo</u>.



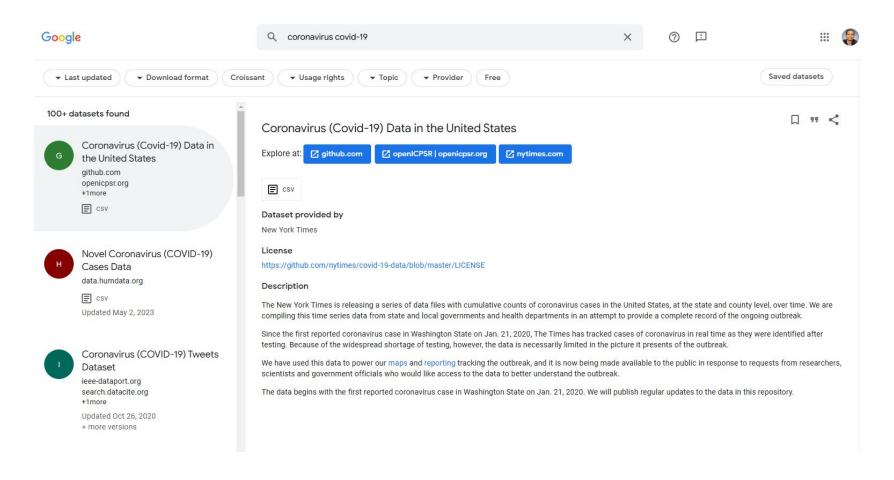


Dataset Search


Try coronavirus covid-19 of water quality site:canada.ca.

Learn more about Dataset Search.









Open Data: Tips for

Evaluation

1. Check Source Reliability

- Source credibility
- Data accuracy
- Consistency (update frequency and recency)
- > Transparency

2. Metadata & Documentation

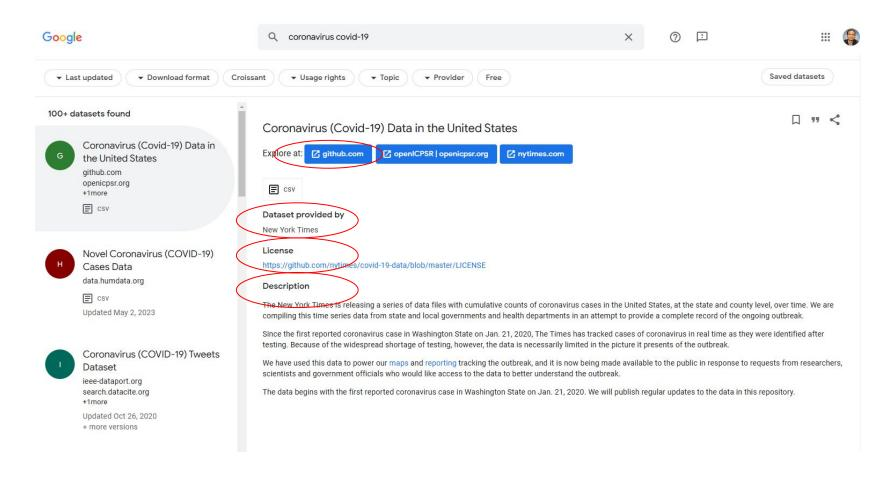
Clear column headers, definitions, measurement units

3. Licensing & Permissions

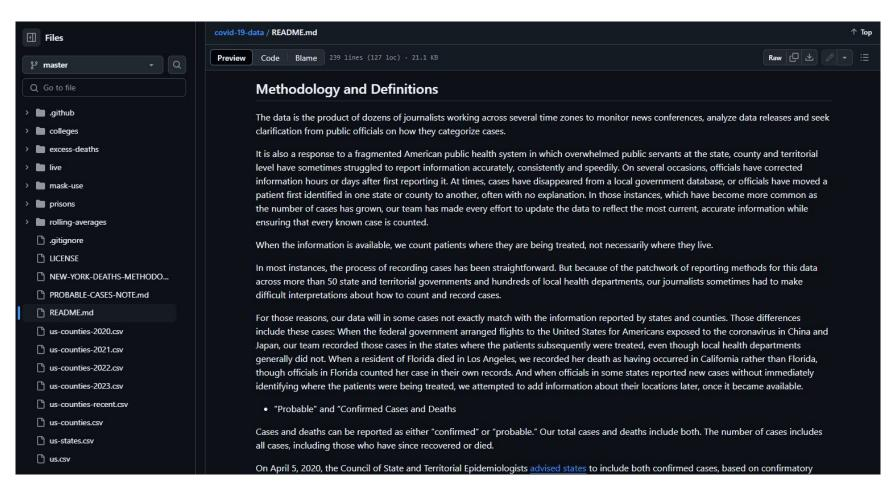
- Creative Commons or Open Data Commons licenses
- Always note if attribution is required

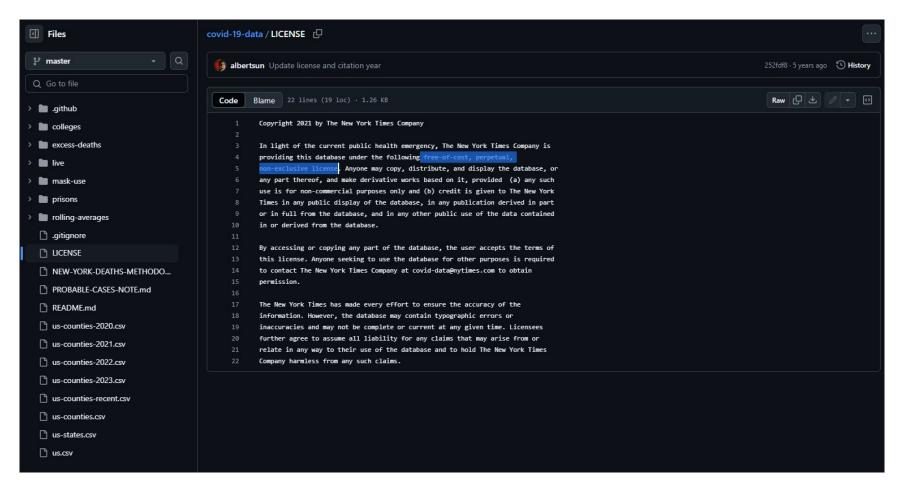
4. Format & Ease of Use

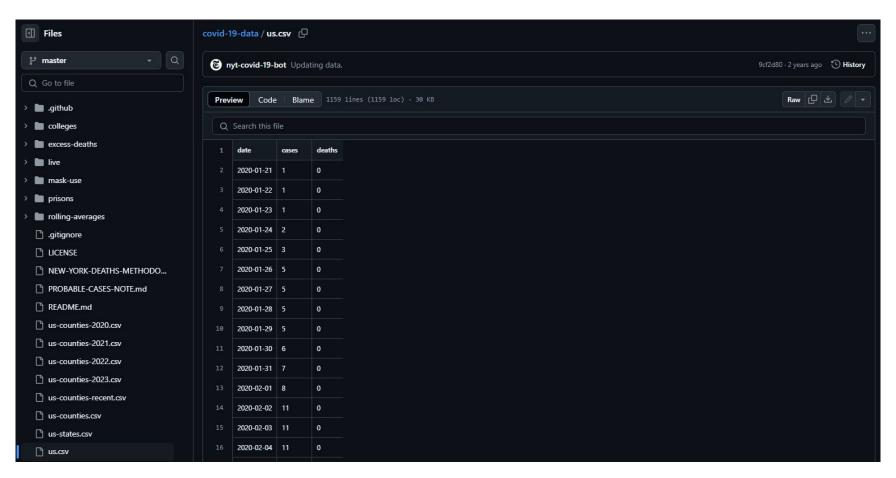
- CSV, JSON, Excel, etc.
- Potential for easy manipulation in your workflow













Some Examples

Reliable Data Sources

- Government datasets
 e.g., U.S. Census Bureau, EU Data Portal.
- Established organizations
 e.g., UN, WHO, OECD, World Bank.
- Peer-reviewed academic research e.g., Dryad, Zenodo, Figshare
- Trusted Online Platforms
 e.g., Our World in Data, Statista























Even More Data Sources...

kaggle



























Key Takeaways

- Start Broad
 Use Google Dataset Search or large repositories.
- Evaluate Carefully
 Check source credibility, licensing, and format.
- 3. Consider Domain-Specific Repositories
 For more targeted or discipline-specific data needs.

Stony Brook University

LOVE DATA WEEK





Data Literacies

https://guides.library.stonybrook.edu/data-literacy

Thank You!

Ahmad R. Pratama, Ph.D. ahmad.pratama@stonybrook.edu
Data Literacies Lead

Stony Brook University Libraries February 10, 2025





