

FAR BEYOND

DATA GOVERNANCE – A PRIMER

Dr. Braden J. Hosch Asst. Vice President for Institutional Research, Planning & Effectiveness November 4, 2018



Overview

Data governance concepts and major aspects

Selling data governance to senior leadership

Characteristics of a data governance system

Maturity models

Change management in a college or university

Technological "solutions"





Outcomes for workshop participants



FAR BEYOND



What this workshop will not do

- Design your data governance system for you
- Promote specific technological solutions
- Prescribe specific functions, operations, or organization
- Identify how much money to spend





WHAT IS DATA GOVERNANCE?





Data Governance Definitions (Generic)

- "the execution and enforcement of authority over the management of data and data-related assets" R. Seiner (2014)
- "specification of decision rights and an accountability framework to ensure appropriate behavior in the valuation, creation, storage, use, archiving and deletion of information" - Gartner IT Glossary
- "a system of decision rights and accountabilities for information-related processes, executed according to agreed-upon models which describe who can take what actions with what information, and when, under what circumstances, using what methods" Data Governance Institute (2014)





Data Governance Definitions from Universities

- "formalizes behavior around how data are defined, produced, used, stored, and destroyed in order to enable and enhance organizational effectiveness" – Stony Brook University (2016)
- "adds value to our administrative and academic data systems by the establishment of standards that that promote data integrity and enables strategic integrations of information systems" – Vanderbilt University
- "the discipline which provides all data management practices with the necessary structure, strategy, and support needed to ensure that data are managed and used as a critical University asset" U of Rochester





The 5-second elevator definition

Data governance is ...

 a set of guidelines for how people behave and make decisions about data





Master data management is often confused with data governance

Master Data Management (MDM)

- Comprehensive method to link all critical data to a common point of reference
- Example:
 - All screens, documents and systems showing a student's address derive from a common location.

Data Governance

- Formalized system for how people make decisions about acquisition, production, storage, distribution, and analysis of data
- Example:
 - Group decides on a definition for home address and agrees on a common source field



Important characteristics of DG definitions

Data governance IS	Data Governance IS NOT
 More about people and behavior than data 	 IT's responsibility
	 Solved by technology
A system that requires and	
promotes shared agreement	 Equally applied across all data access
 Formal (i.e. written down) 	data assets
 Adds value by supporting 	
institutional mission/goals	



Activity 1 – What data governance features do you have?

• List formal and informal structures you have for promoting data governance

	Formal	Informal
Policies/Practices		
Groups		
Roles		
Responsibilities		





WHY DO WE NEED DATA GOVERNANCE?





Justifications for Data Governance

Justify data governance on your campus based on:







Justifications for Data Governance - Value

Educause identifies significant institutional value to higher education institutions from data governance:

- Official vs. ad hoc data definitions
- Clear responsibilities
- Capacity for analytics
- Competitive advantage


Educause (2015). "The compelling case for data governance," retrieved October 15, 2018 from <u>https://library.educause.edu/~/media/files/library/2015/3/ewg1501-pdf.pdf</u>





Justifications for Data Governance – Cost (1)

A third of Fortune 100 organizations will experience "an information crisis, due to their inability to effectively value, govern and trust their enterprise information."



Gartner. (2014). "Why data governance matters to your online business," retrieved August 1, 2016 from http://www.gartner.com/newsroom/id/1898914s-why-data-governance-matters-to-your-online-business/

FAR BEYOND



Justifications for Data Governance – Cost (2)

Poor data quality costs the US economy \$3.1 trillion every year

Trillion

IBM. (n.d.). "Extracting business value from the 4 V's of big data," retrieved October 1, 2018 from <u>https://www.ibmbigdatahub.com/infographic/extracting-business-value-4-vs-big-data</u>





Justifications for Data Governance – Cost (3)

The average financial impact of poor data quality on businesses is \$9.7 million per year. Opportunity costs, loss of reputation and low confidence in data may push these costs higher.

Forbes (2017). "Poor-quality data imposes costs and risks on businesses," retrieved October 22, 2018 from <u>https://www.forbes.com/sites/forbespr/2017/05/31/poor-</u> <u>quality-data-imposes-costs-and-risks-on-businesses-says-new-forbes-insights-report</u>





Justifications for Data Governance - Risks

Fines Imposed by Federal Student Aid

Fiscal Year	Clery/Part 86 Imposed Fines	IPEDS Imposed Fines	Other Imposed Fines	Total Imposed Fines
2010	\$42,000	\$225,000	\$48,653,500	\$48,920,500
2011	\$195,000	\$144,500	\$4,868,500	\$5,208,000
2012	\$212,500	\$158,500	\$624,000	\$995,000
2013	\$812,000	\$56,000	\$5,204,137	\$6,072,137
2014	\$438,000	\$111,250	\$6,750	\$556,000
2015	\$500,000	\$39,250	\$14,130,000	\$14,669,250
2016	\$307,500	\$57,000	\$79,462,500	\$79,827,000
2017	\$2,542,500	\$1,500	\$382,500	\$2,926,500
Source: Postsec	ondary Education Participants Sys	stem (PEPS)		

FAR BEYOND



Data as an Asset

- By 2020, Gartner predicts that 10% of organizations will have a highly profitable business unit specifically for productizing and commercializing their <u>information assets</u>.
- By 2021 companies will be valued on their information portfolios: "Those in the business of valuing corporate investments, including equity analysts, will be compelled to consider a company's wealth of information in properly valuing the company itself."





Data as an Asset for Universities

Generic Example	At Colleges & Universities
web sites grant access in exchange for personal data (email address, etc.) – these data have value and can be leveraged or even sold	Data are purchased Names of prospective students Library databases Various datasets (U.S. News, Academic Analytics, etc.) Data are sold To vendors for discounts or services Lost data carry costs Data breaches





Who owns the data?

- Consider carefully use of the word "ownership" with data
 - Often represents assignment of responsibility
 - Connotes individual control and property vs. caretaking of shared resource
- Institutions own the data
- Individuals provide stewardship





Activity 2 - Why do we need data governance?

- Identify institution-specific examples that help make the case for data governance
 - Value what could you do that you can't do now?
 - Costs what costs are you incurring because data are not well governed?
 - Risks what risks are you taking because data are not well governed?





FEATURES OF DATA GOVERNANCE





Key features of data governance systems

Documents

- Charter / framework
 - Principles & values
 - Purpose & scope
 - Roles & responsibilities
- Written & published policies
- Data dictionaries
- Communication strategies

Groups

- Senior leadership [buyin]
- Policy council
- Data steward council(s)
- Information security council/program
- Positions/office to support DG

Individual roles

- Data stewards
- Data custodians/ caretakers
- Data users





Principles and values

Establishing principles and values for data governance assists with:

Initial design
and
implementation

Answering critics

Maintaining focus

Navigating difficult situations





Principles of Data Governance (Generic)

Consistency of data in its sourcing and in its vocabulary, definitions, and taxonomies

Quality which is proactively assessed and standards applied Ownership and accountability defined across the data lifecycle and recorded in the information asset register

Business alignment which ensures that data is regarded and treated as a key business asset

Access to relevant users, kept secure through access control

Providing trusted insight



Source: Carruthers, C. & Jackson, P. (2018). The chief data officer's playbook, London: Facet, p. 145



Principles and Values – Example University of Wisconsin - Madison

Accountability	Determining who is responsible for the management of data at UW Madison as well as holding them to our outlined standards.
Agility	All of our processes should adapt when necessary
Change Management	New processes demand new and changing staff at UW. We're committed to ensuring smooth transitions and well informed decisions.
Consistency	All decisions made will be applied consistently across campus.
Metrics Driven	We monitor ourselves against measurable goals on a regular basis and use the results to determine courses of action.
Stewardship	Determine formal roles for those in charge of data. This does not mean that everyone on campus is not responsible despite formal roles.
Transparency	We will make it clear how and when decisions are made and when processes are created. We also strive to ensure that decisions and processes are audited to support compliance based requirements.



FAR

Principles and Values – Example Stony Brook University

Values

Shared Assets Data and information are shared organizational resources that constitute valuable assets.	Stewardship Employees of Stony Brook Unit have a responsibility for the cu of data. They serve as caretak data to ensure data are collect stored, and maintained under to premise that others will access use them over time	ration ers of ed, he	Quality To ensure data retain value, quality of data is actively monitored and maintained	Privacy & Confidentiality Maintenance of individual privacy and confidentiality of educational and personal records represent not only legal requirements but also primary outcomes of data management.
	Principles for I	Data C	Governance	
Organizational Effectiveness	Transparency	Com	munication	Compliance
Auditability	Integrity	Acco	untability	Standards

BEYOND Source: https://www.stonybrook.edu/commcms/irpe/about/_files/DataGovFramework.pdf



Principles and Values – Example Brown University

Guiding Principles of Data Governance at Brown

- Institutional data are valuable assets and must be treated as such
- Access to accurate and consistent data is essential to informed decision making across the University
- Data usage and access rules will be articulated and followed
- Data standards can and should be defined and monitored
- The security of institutional data is essential, as is appropriate and timely access
- The privacy of an individual's information will be protected



Connect Data Governance to Mission

- Data governance is a system to improve the effectiveness of the organization, not an activity for its own sake
- Anchor data governance to mission when justifying need or presenting structure





Activity 3 - Distill university mission

- Data governance should be established to support the institution's mission and/or strategic goals. Colleges and universities have notoriously lengthy mission and goal statements, so it can be a challenge to distill them.
- Summarize the main points of your institution's mission, preferably so that it fits on a slide.





Example

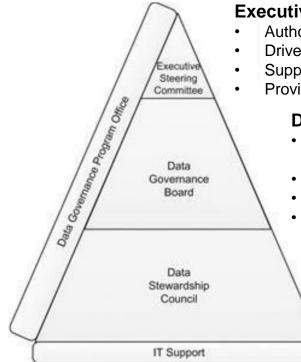
Stony Brook's framework for data governance outlines a set of principles, structures, roles, and responsibilities to improve the data infrastructure and to advance institutional goals

- Stony Brook has a five-part mission to provide & carry-out:
 - Highest quality comprehensive education
 - Highest quality research and intellectual endeavors
 - Leadership for economic growth, technology, and culture
 - State-of-the-art innovative health care, with service to region and traditionally underserved
 - Diversity and positioning Stony Brook in global community





Structure – Generic Example



Executive Steering Committee

- Authorized to change the organization
- Drives cultural change
- Supports the program enterprise-wide
- Provides funding for the Data Governance Program

Data Governance Board

- Made up of high-ranking representatives of data- owning business functions who can make decisions about data for the company
- Assign members of the Data Stewardship Council
- Approve decisions of the Data Stewardship Council
- Approve data-related policies

Business Data Stewards

- Experts on use of their data domain data
- Able to reach out to SMEs to gather information and make decisions
- Typically someone who others come to as the most knowledgeable about the meaning of the data (and how it is calculated)
- Makes recommendations on data decisions and write data-related procedures



Plotkin (2014). Data stewardship: An actionable guide to effective data management

Structure – University of Wisconsin-Madison



nief Data Officer rector of niversity munications	Assistant Vice Chancellor for Business Services Assistant Vice Chancellor for Legal Affairs	Associate Provost & Director APIR Director of Risk	Chief Information Security Officer Campus Records Officer	CIO - VCRGE Associate Professor		Division Tech Advi Group
niversity	Chancellor for	Director of Risk				
	LegarAnans		Onicer	Mgmt & HR	-	
essor – Engr e Provost ch & Learn	Professor- CHS Associate Dean Bio Informatics	Director Human Resources	Assist Professor – Ed Lead & Policy Analysis			UW Madi Info Secu Team
Provost for rsity – Chief rsity Officer	Associate University Librarian	University Registrar	Professor – CALS Assoc VC - RGE			UW Syste
e d F	Provost h & Learn Provost for sity – Chief	Provost h & Learn Bio Informatics Provost for Associate sity - Chief University	Provost Associate Dean Bio Informatics Provost for Associate University Benister Sity - Chief University Register Chief Un	Provost Associate Dean Director Human Ed Lead & Policy Associate Dean Resources Yowost for Associate University Professor - CALS Weight Chief Construction	Provost Associate Dean Director Human Ed Lead & Policy A Lean Bio Informatics Resources Analysis Yowost for Associate University Professor - CALS	Provost Associate Dean Director Human Resources Ed Lead & Policy Analysis Provost for Associate University Professor CALS

	Data Cu	stodians - E	xamples	
Registrar's Office	Budget Office	Financial Aid	Controller	University Housing
Admissions	Business Services	Bursar	Office of HR Development	Recreational Sports

Data Governance Steering Committee

- provides executive level guidance to the program
- promotes Data Governance across UW-Madison
- allows for / facilitates data-driven decision making
- determines priority and budget of major datarelated projects.

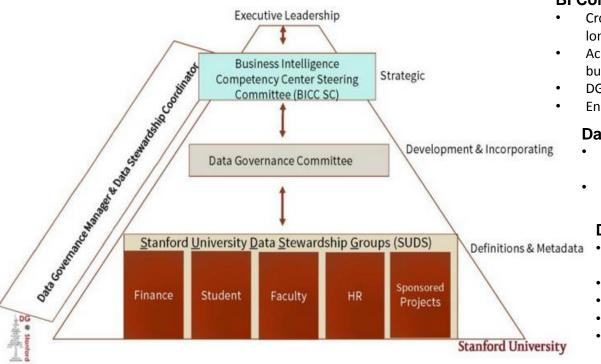
Data Stewardship Council

- determines operational structure of the program
- drafts, communicates, and recommends approval of data-related policies
- implements, budgets, and monitors data-related programs across UW-Madison.



* Stony Brook University

Structure – Stanford University



BI Competency Ctr. Steering Committee

- Cross-functional oversight & communicates long-term value of BI program
- Achieves peer buy-in, and effects change in business process and data quality
- DG adopters and champions
- Ensures alignment of DG with university goals

Data Governance Committee

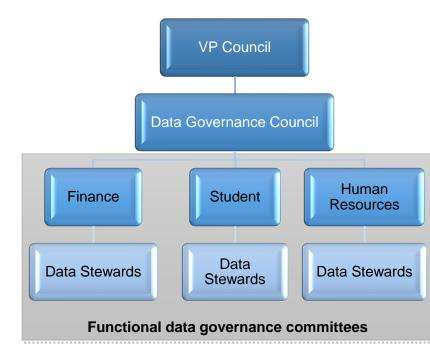
- Sets & incorporates DG policies, standards, procedures, roles & responsibilities
- Includes lead steward from each of the data steward groups, plus reps from additional units

Data Stewardship Groups

- Provide metadata infrastructure to support improved decision-making university-wide
- Ensure information integrity
- Build data knowledge
- Meet compliance requirements
- SMEs who define reporting terms and gather metadata associated with their reporting environment



Structure – Stony Brook University



VP Council (Project 50 Forward SteerCo)

- Executive sponsors of project
- Establishes authority and purview of data governance system

Data Governance Council

- Recommends and implements institutional policy for data governance
- Sets priority for

FAR BEYOND



Policy-Making Body - Data Governance Council

Prioritizes decisions regarding data to address most relevant needs of organization Reviews, evaluates, and reports on data governance performance and effectiveness Ensures that annual performance measures align with data governance and business objectives

Reviews and approves data governance policies and goals

Ultimately is accountable for business data use, data quality, and prioritization of issues

Makes strategic and tactical decisions

Defines data strategy based on business strategy and requirements



Plotkin (2014). Data stewardship: An actionable guide to effective data management



Data Governance Council Membership Examples

UW-Madison	Stony Brook
Chief Data Officer	Chief Institutional Research Officer
Director of Univ. Communications	Analytics and Enterprise Data Officer
VP for Teaching & Learning	University Controller
VP for Diversity	Chief Enrollment Management Officer
AVC Business Services	University Registrar
AVC Legal Affairs	Chief Financial Aid Officer
Assoc. Dean Biomedical Informatics	Provost's Office designee
VP Libraries	VP Student Affairs designee
CISO	VP Administration designee
Campus Records Officer	VP Human Resources designee
Assoc. Dean Education	VP Information Technology designee
Faculty/Dean Representation	VP Research designee
	SVP Health Sciences Designee
	University Senate designee

Chairs & Vice Chairs of FDGCs (6 people)





Data Stewardship Definitions

- Data stewardship is the most common label to describe accountability and responsibility for data and processes that ensure effective control and use of data assets. Knight (2017)
- Data stewardship is the operational aspect of an overall Data Governance program, where the actual day-to-day work of governing the enterprise's data gets done. Plotkin (2014)
- Data Stewardship is concerned with taking care of data assets that do not belong to the stewards themselves. Data Stewards represent the concerns of others. Some may represent the needs of the entire organization. Others may be tasked with representing a smaller constituency: a business unit, department, or even a set of data themselves. Data Governance Institute (n.d.)





Types of Data Stewards

Business Data Steward

- Accountable for data owned by business area
- •Work with stakeholders to make recommendations on data issues
- •Manage metadata for their data
- Champion data stewardship for their areas

Technical Data Steward

- Provide expertise on applications, ETL, data stores, and other links in information chain
- Assigned by IT leadership to support data governance

Domain Data Steward

Business steward for widely shared data
Work with business stewards as stakeholders to achieve consensus

Project Data Steward

•Represent data stewardship on projects

- •Funded by projects
- Work with business data stewards to obtain info and make recommendations about data stewarded by business stewards
 Notify business data stewards about data issues raised by the project

Operational Data Steward

- Provide support to business data stewards
- Recommend changes to improve data quality
- •Help enforce business rules for the data they use

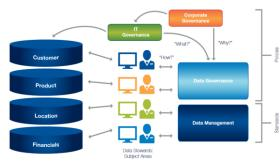


Plotkin (2014). Data stewardship: An actionable guide to effective data management

* Stony Brook University

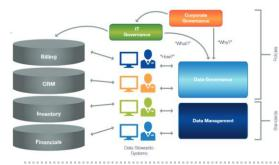
Alternative models for types of data stewards

Data Stewards by Subject Area



Data Stewards by System

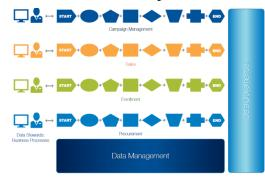
FAR



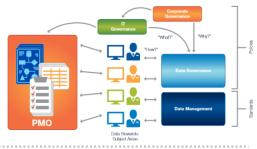
Data Stewards by Function



Data Stewards by Process



Data Stewards by Project



BEYOND Dyché & Polsky (2014). "Five models for data stewardship" SAS Whitepaper



Data Steward Responsibilities

Oversee management of selected data assets

Participate in data governance and carry out decisions

Assist in creation and maintenance of data dictionaries, metadata

Document rules, standards, procedures, and changes

Ensure data quality and manage specific issues

Communicate appropriate use and changes

Manage access and security





Data Stewardship Council/Committee(s) (Functional)

Coordinate data stewards in related area Set and review definitions, data quality rules, creation/usage rules, determines official version of metadata

Consider and approve changes & additions to code sets

Ensure dictionary standards are followed in area

Review data quality in functional area; identify practices promoting data quality identify areas for improvement and monitor improvements

Respond to inquiries about process, content, limitations and uses of data, especially in crossfunctional settings

Elevate issues that require resolution

Communicate proceedings, including notice of changes and decisions

FAR BEYOND



Stony Brook Roles and Responsibilities Matrix

	Data Governance Council	Functional Data Governance Cmtes	Data Stewards	
Standards and Policies	Define, Establish, Monitors, Audit, Verify, Develop, Revise	Cross functional implementation, coordination	Functional implementation	
Data Quality	Identify, Adopt enterprise-wide DQ tool Big picture	Prioritize levels Monitor area Identify needs	Review audit reports, Coordinate clean-up, Initial prioritization	
Metadata	Establish standards	Ensure cross- functional alignment	Implement Maintain	
Metrics	Review, Identify, Monitor	Monitor area Identify are priorities	Monitor Remediate	





Data users

- Often not considered in data governance systems but should be
- Example formal responsibilities (Stony Brook)

Recognize that institutional data and information derived from it are potentially complex. Make efforts to understand the source, meaning and proper use of the data through training sessions, utilizing data dictionaries and knowledge of supporting system processes.

Include information about the data source and criteria when distributing data, reports and ad hoc analytics to guard against misinterpretations of data. Respect the privacy of individuals whose records they may access. Unauthorized disclosure or misuse of institutional information stored on any device is prohibited

Ensure that passwords or other security mechanisms are used for sensitive data

Report data quality issues to appropri ate data steward





Administrative Office / Positions Supporting Data Governance

• In general, offices and positions dedicated to supporting data governance are still emerging in higher education

Chief Data Officer	Data Governance Program Manager
 Purdue University University of Florida System University of South Carolina – Columbia University of Rochester University of Wisconsin - Madison 	 Purdue University Stanford University



Pomerantz, J. (2017) <u>IT leadership in higher education: The chief data officer</u>. Educause. Research Report. Louisville, CO:ECAR.



MATURITY MODELS





Assess your current state of data governance

- To implement data governance, if not to sell it to senior leadership, assessment of the current state is important.
- Extends beyond the informal list we made in Activity 1
- Uses a maturity model to quantify the existing state; allows for measurement of progress in a future state





Activity 4: Data Governance Maturity Model

	Level 1	Level 2	Level 3	Level 4	Level 5
	Informal	Developing	Adopted and Implemented	Managed and Repeatable	Integrated and Optimized
Data Governance	Attention to Data Governance is informal and incomplete. There is no formal governance process.	Data Governance Program is forming with a framework for purpose, principles, structures and roles.	Data Governance structures, roles and processes are implemented and fully operational.	Data Governance structures, roles and processes are managed and empowered to resolve data issues.	Data Governance Program functions with proven effectiveness.
Culture	Limited awareness about the value of dependable data.	General awareness of the data issues and needs for business decisions.	There is active participation and acceptance of the principles, structures and roles required to implement a formal Data Governance Program.	Data is viewed as a critical, shared asset. There is widespread support, participation and endorsement of the Data Governance Program.	Data governance structures and participants are integral to the organization and critical across all functions.
Data Quality	Limited awareness that data quality problems affect decision-making. Data clean- up is ad hoc.	General awareness of data quality importance. Data quality procedures are being developed.	Data issues are captured proactively through standard data validation methods. Data assets are identified and valuated.	Expectations for data quality are actively monitored and remediation is automated.	Data quality efforts are regular, coordinated and audited. Data are validated prior to entry into the source system wherever possible.
Communication	Information regarding data is limited through informal documentation or verbal means.	Written policies, procedures, data standards and data dictionaries may exist but communication and knowledge of it is limited.	Data standards and policies are communicated through written policies, procedures and data dictionaries.	Data standards and policies are completely documented, widely communicated and enforced.	All employees are trained and knowledgeable about data policies and standards and where to find this information.
Roles & Responsibilities	Roles and responsibilities for data management are informal and loosely defined.	Roles and responsibilities for data management are forming. Focus is on areas where data issues are apparent.	Roles and responsibilities are well-defined and a chain of command exists for questions regarding data and processes.	Expectations of data ownership and valuation of data are clearly defined.	Roles, responsibilities for data governance are well established and the lines of accountability are clearly understood.



Activity 4: Data Governance Maturity Model

	Enter rating 1 through 5 based on maturity model rubric					
	Finance data	Student data	HR data	Research data	Facilities data	Overall
Data Governance						
Culture						
Data Quality						
Communication						
Roles & Responsibilities						





Stony Brook Data Governance Maturity Model Initial Results – Spring 2016

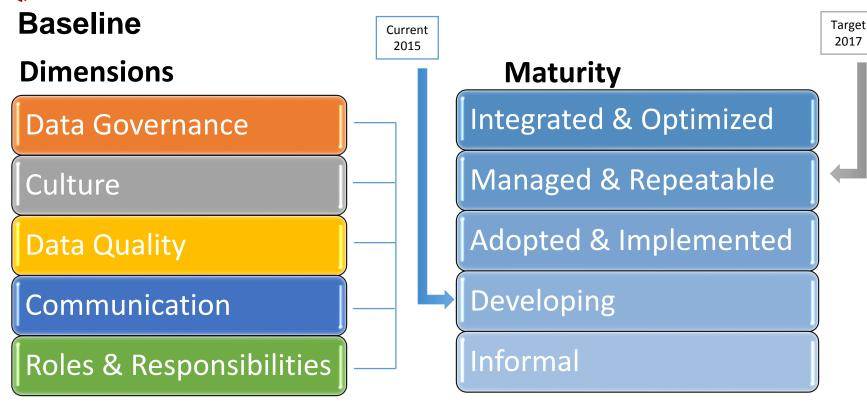
Stony Brook Data Governance Maturity Model 2.0 Results Summary

BY FUNCTIONAL DATA TYPE

	DATA				ROLES &
OVERALL (Area Averages)	GOVERNANCE	CULTURE DAT	TA QUALITY	COMMUNICATION	RESPONSIBILITIES
Level 1-Informal	11%	18%	8%	14%	10%
Level 2-Developing	41%	30%	34%	39%	32%
Level 3-Adopted and Implen	11%	14%	9%	14%	3%
Level 4-Managed and Repea	3%	3%	6%	2%	7%
Level 5-Integrated and Optir	0%	0%	2%	0%	0%
Not enough information	34%	35%	41%	32%	48%











CHANGE MANAGEMENT IN HIGHER EDUCATION







Elements to change management







Activity 5 – Assemble your group

- Data governance requires support of senior leadership and functional leadership
- Identify
 - Senior leaders who will sponsor
 - Functional leaders and their potential for collaboration (includes available bandwidth, interest, capability, willingness)





Case Study – Stony Brook University

Initiative to strengthen university data infrastructure (Jan 2015-Sept. 2016). Charge to examine:

Data governance

Data quality

Communication





Charge for data governance (first 9 months)

 Examine existing governance structures active and inactive groups and lines of responsibility existing processes, practices and procedures that significantly impact data management and stakeholders. 	 Identify and articulate Roles of cross-functional groups Functional roles in business units (e.g. data owner, data custodian, report owner) will also be identified and articulated.
 Draft formal governance structure for university data management Principles, mission, and goals Post on a website to codify roles and responsibilities. 	Formalize a process for prioritization





Charge for data quality improvement

Examine existing practices for ensuring data quality within the Data Warehouse and may extend to quality assurance practices in functional systems. Articulate and publish practices for developing, maintaining, and communicating

- data definitions (such as robust data dictionaries)
- transparent source information
- update schedules
- error check practices and
- clean-up procedures





Charge for training and communication

Develop a communication plan for

- How new capabilities for business intelligence go beyond initial reporting functionality.
- Availability
- Use limitations, and opportunities
- including needs identification for documentation, training, workshops, etc.

Develop, document, and adopt reporting standards





Example initial process for data collection

• With broadly representative planning group (~20 people), conduct focus group with notecards and flipchart







Activity 6 – Draft input for planning process

- Using the framework below, draft useful responses to be incorporated into local planning
 - list three current data governance mechanisms
 - list three aspects of data governance that are absent
 - list three things that data governance should accomplish
 - list three roles or structures that should be included
- [Anticipate responses that may be counterproductive]
 - E.g. "IT should control data governance"





TECHNOLOGICAL "SOLUTIONS"





Technology applications for data governance

Technology	Data dictionary management		
can support data governance	Data quality analysis		
	Master data management		
	Issue and process management		
Technology will not	Build organizational structures, responsibilities, accountabilities		
	Mend dysfunctional organizations		
-	Implement organizational or cultural change		





Data governance applications / vendors

- Allows management of data definitions
 Manages metadata within reporting environments
 Online service to communicate and define reporting terms
 Allows users to view definitions and terminology in reports
- Full suite of metadata management and data quality tools
 Issue resolution workflow functionality
 Some users report complexity and not making use of full functionality
- Data quality tool onlyNo metadata management
- Metadata management tool only.
- Integration with reporting tools, website search and manage data definitions.
- Integrated with active directory security
- No data quality validation or profiling tools





Other vendors / products

[slide is intentionally blank]





Issues to consider when selecting technology

- Initial cost and annual cost
- Alignment with DG needs
 - Metadata management
 - Integration w/ reporting tools
 - Data quality
 - Security/user roles
- User community

• Ease of implementation and impact on IT





FINAL THOUGHTS





Takeaways

- Data governance is more about people than data
- All higher ed change management principals apply
- Process and written documents are essential
 - Leadership support
 - Broad-based consultation, including faculty
 - Opportunity for consultation
 - Representation
- Software can help, but it won't fix broken processes or organizations
- Starting data governance is hard work; sustaining it is harder





Data governance is only one part of a data strategy

- A data strategy is a larger vision for how your organization will work with data.
 - Data acquisition
 - 22 Data governance
 - ★ Data quality





- Data extraction & reporting
- → Data analytics

